



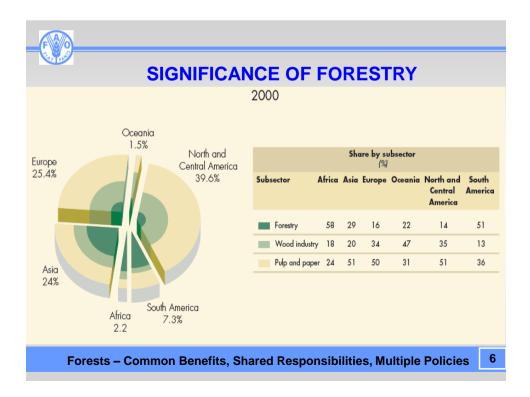




SHARE OF FORESTRY									
Region	Regional distribution of global forestry sector employment, value-added and exports in 2000						Change in absolute values over the period 1990 to 2000		
	Employment		Value-added		Exports		Employment	Value-added	Exports
	millions	%	USD bn.	%	USD bn.	%	%	%	%
Africa	0.5	4	8	2	3	2	+6	+5	+60
West and Central Asia	0.4	3	3	1	<1	<1	+28	-14	+169
Developed Asia-Pacific	0.6	5	49	14	4	3	-20	-20	+31
Developing Asia-Pacific	4.9	38	39	11	16	11	+16	+34	+57
Western Europe	1.7	13	81	23	61	42	-8	-13	+50
Eastern Europe	1.9	15	9	2	10	7	-15	-27	+137
North America	1.5	12	136	38	44	31	-1	+10	+33
Latin America & Caribbean	1.2	10	30	9	6	4	+39	+46	+90
All tropical countries	3.0	24	48	14	16	11	+23	+34	+47
All temperate countries	9.9	76	306	86	128	89	-1	-2	+50
World total	12.9	100	354	100	144	100	+4	+1	+50

Forests – Common Benefits, Shared Responsibilities, Multiple Policies

Э

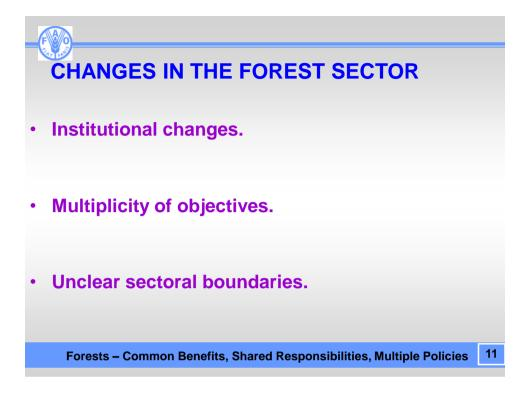


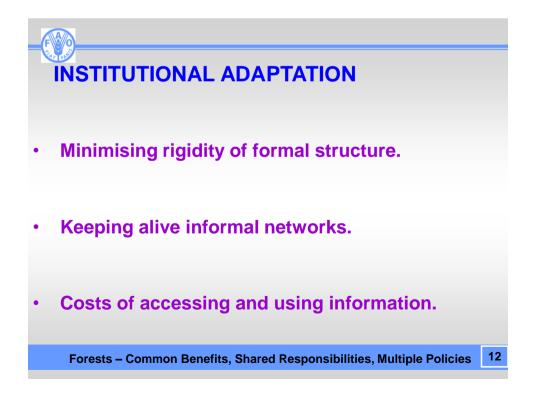














NEW KNOWLEDGE

"The rapid growth of cross-disciplinary and interdisciplinary work would indeed argue that new knowledge is no longer obtained from within the disciplines around which teaching, learning and research have been organized in the nineteenth and twentieth centuries"

Drucker, 1989

